

## Enhance detecting and preventing scheme for ARP Poisoning using DHCP

### Vidya Srivastava, Dayashankar Singh\*

M. Tech Student. Deptt. Of CSE MMMUT, Gorakhpur (UP), India

\*Corresponding author's e-mail: dss\_mec@yahoo.co.in

Received 13 April 2017, www.cmnt.lv

#### Abstract

The client which is using LAN for mapping network address connected to its corresponding MAC address is done by Address Resolution Protocol, which is a primary protocol. It is well known that ARP is determined and works properly in case there is no malignant client in the network but in practical scenario it is not possible. The primary motive of an attacker is always tried to find a strategy which is further accomplished to launch various attacks. ARP gives this accountability – the unsubstantiated and stateless characteristics of the protocol which accredit the attacker to conduct biggest level attacks. In this paper, an attempt is made to resolve out or minimize the attempt of attacker by providing a validation using DHCP server. By the introduction of DHCP (Dynamic host control protocol) such that if an attacker applies the IP of host not in network can be prohibited. The simulation result has been shown in the dissertation report. By the response of DHCP correct matching of IP and MAC could only respond and thus poisoning can be detected and protected successfully.

#### Keywords:

Address Resolution Protocol, Network security, MiTm

#### **1** Introduction

In network layer address resolution protocol is described by RFC [1] (Request for comment) resides within data link layer. For resolving the logical address into physical address. In second layer of OSI that is data link layer and network layer ARP works like an interface for finding the address of any node. Process is done when a specific information send to destination node, these information consist IP and MAC address. Generally ARP messages include ARP request and reply message. ARP request message used for sending MAC (physical address) corresponding to their logical address. Response message is used for retrieval information from host. And when host receive the response message the upgrade their primary cache with their IP-MAC binding. For communication purpose host use IP address of destination host. Logical address is responsible for the purpose of communication over an interface. In LAN environment address resolution protocol plays an important role. But due to the limitation of ARP called loopholes it becomes a serious attack such as MiTm. denial of services attack. bombing attack [2] etc. A host reject the communication to make dupe host. Attacker that are placed inside the network are very harmful as compare to external intruder because they know very well where data is placed .So in LAN address resolution protocol becomes a more risky attack. This paper proposed a validate method for detecting and preventing ARP spoofing. For detecting the ARP spoofing we use primary and secondary cache after detecting send packet directly to the DHCP (dynamic host control protocol) server. Sending the data to DHCP server it reduce the network overload, congestion problem. For Echo request and Echo reply ping command is used for ICMP. Here we used 3 system main aim of sending these system for transferring the ICMP and ARP packet, with three system

backward compatibility.

Rest of the paper is organize as follow ARP spoofing and other context described in section 2. Approaches for ARP poisoning detection and prevention define in section 4, 5. Proposed mechanism described in section 6. Performance analysis and experimental is described in section no.7. Finally conclusion is described in section no, 8.

#### 2 Background

#### 2.1 ADDRESS RESOLUTION PROTOCOL

Suppose A want to established a communication with host B then for the purpose of communication knowing the B's MAC address is important. so first A's search the B's physical address in primary cache then after in secondary cache because in primary cache validity of data is only for 20 min. but in secondary cache data is store for a long duration. Request of ARP is shown in figure 1 [2]. Host B send its MAC address when it receive a request from host A. Reply of host B is shown in figure 2 [3]. Host A start binding of <IP-MAC > after receiving the response. ARP request message are generally related to broadcasting because it fetch the MAC address to destination node.

Host send a unicast REPLY with his MAC address. After 20 minute when the data is removed then host uses secondary cache. All request are received inside a subnet. Binding is always store in volatile form so it always updated at a regular interval of duration for deleting the rushed or invalid entries.

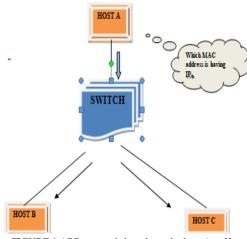


FIGURE 1 ARP request is broadcasts by host A to Host

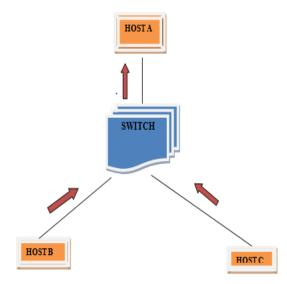


FIGURE 2 unicast reply is send by Host B

### 2.2 ARP CACHE POISONING

ARP is a protocol that have no state and no any authentication mechanism in figure 3. Host C behave a manin-the-middle attacker, send a forged message to A by using B IP's address. Same as send a forged message to B using A's IP address belonging to same MAC address C.

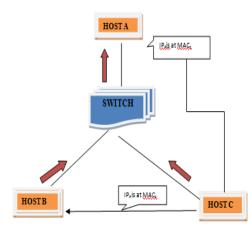


FIGURE 3 Host C perform ARP spoofing on A and B

Number of prevention, detection and mitigation techniques have been proposed till now for the solution of ARP Spoofing.

• Prevention Technique

The techniques falling under this category generally modifies the ARP and follow new set of rules. So, these techniques are resistant to ARP cache poisoning but are not backward compatible because these techniques interfere with the standard OSI model. Examples of such technique include MITM Resistant Address Resolution Protocol [4], Secure ARP [5] etc.

• Detection Technique

It not provide overall solution of spoofing only tends to reduce the chances detection, example of such technique include scheme of detection Trabelsi and Rahmani Technique [6].

• Mitigation Technique

The technique are backward companionable which are included spoofing criteria that are perform presence of attacker. When the spoofing had completed then attacker is detected .The main drawback of this technique is its processing time for categorization of attacker, because it is exceptionally high. It includes Ticket Based address resolution protocol (TARP [7])

#### 3 Various Attack of ARP poisoning [8]

#### 3.1 MAN- IN- THE- MIDDLE ATTACK

When intruder manipulates in between two devices then this attack are arise, It is type of dynamic eavesdropping attack, also called session hijacking attack. Attacker silently sited in between the source host and destination host, but both host are think that they are communicating with each other after extracting the sensitive data(e.g. id, password) from source send information to the destination host, but the host believes data which are received are original data. With MITM attack he can modify the data being send.

#### 3.2 DENIAL OF SERVICE (DOS) ATTACKS

Every packet that is send by host is directly send to intruder, because an intruder spoof the all entry that are exist in ARP table, or intruder send forged packets with fake MAC address, By this way intruder blocks all the way by which host complete his communication.

#### 3.3 THE BOMBING PACKETS ATTACK

It is mainly related with buffer overflow, data overflow in which many of the system spend a lot of time to maintain the ARP cache, Arises when a malicious host send a spoofed message map to a source host frequently.

#### 3.4 MAC, IP CLONING ATTACKS

In Linux system without using of spoofing software, <physical address, logical address > can be changed easily, intruder automatic assign IP, MAC address of host computer. Since physical address is a unique address that is assigned by company when it is manufactured. Host will disconnect his interface once it identify the duplicate in IP, MAC.

#### 4 Literature review

Prerna Arote et. al. Detection and Prevention Against ARP Poisoning Attack Using Modified ICMP and Voting [9] Propose a technique based on ICMP and voting that is backward compatible. In LAN environment physical address that transfer the data at data link layer .ICMP is used by the ping command including echo request and echo reply. It is also called as network protocol that not only store sensitive information also tells about status of system. It included two type of packet i.e. ARP and ICMP central server play an important role other system in network can work efficiently in case of failure of any system. There are two types of table i.e primary and secondary table. Central server maintain secondary table in which data is store for a long period of time. It has several advantage require less cost because of a few system in the netwok. Ettercap, SSL strip and client side implementation is the main module of this approach. But host for which static entry is not saved it does not provide the MITM solution.

Geo jinhua et.al ARP spoofing Detection Algorithm Using ICMP Protocol [10] propose a scheme for detecting ARP poisoning using ICMP packet. On the basis of response packet it collect packet detect the malicious host. During the attack map the real data without disturbing activity of host. It dynamically map IP address into MAC address. For detecting the poisoning it uses the following module i.e sniffer module, detection module, response module. Using a cross layer In ARP and Ethernet header examine a secure consistency in source and destination host. There is a minimum time delay in Capturing and detecting spoofing attack, on the internet when any packet is detected trap ICMP ping is send frequently that reduce the network minimal overhead. Main drawback of this approach it not completely removed the problem of spoofing due to conflicting MAC address.

Nikhil Tripathi, BM Mehtre [3] Analysis of Various ARP Poisoning Mitigation technique: A Comparison proposed a schema in which important fact of several technique that are considered as limitation to the proposed scheme that is based on the cryptography. In LAN environment Attack is sponsored then these fact are derived from that scenarios where the attack is possible. In case of making more efficient scheme these fact are considered as valuable phenomena. In the area of computing every interface is assigned to MAC and IP address. Due to the problem of loop holing and its nature (un-authentication, stateless) intruder launch a very dangerous attack that exploit the vurnerability of ARP. Factor that are included they are:

- Flooding of ARP data.
- Compatibility with alias name
- Single point of failure.
- Main problem of this scheme with it only consider the facts and mostly that fact which are derive in LAN environment. Main limitation of this approach is extra administrative cost.

Nikhil Tripathi and B.M Mehtre [11] AN ICMP based secondary cache approach for the detection and prevention of ARP poisoning- Proposed a feasible technique that reduce the multiple entry of IP and MAC addresses by using secondary cache. In which data is store for a long period of time by using ICMP protocol. Secondary cache ensure that there is only one entry of IP address corresponding with MAC address, that make the solution is backward compatible. First use of primary cache which are update time to time for deleting entry that are no longer used. Text file is main element of secondary cache that are maintaining at every host and make this technique distributed in nature, backward compatible. Several scenes are present in this scheme either intruder attack at starting stage or it is quite possible that the intruder are already present in network. Though a lot no. of message exchange in this algorithm that make an expansive solution for any confidential function.

**Somnuk and Massusai [12]** Static <IP, MAC> binding scheme proposed aimed to update all the static entry that are available host cache table. Main drawback of this scheme it increase operating system overhead due to the large no of host.

Gauda et. al [13] proposed a mechanism based on the central server. Request-reply and invite-accept are two protocols that are used by this scheme. On the several registration of IP-MAC should be done in case of new host enter in network by using second protocol that are mention above. Both detection and prevention are perform in this technique. Limitation of this approach is it suffers from single site breakdown, it could lead to be poisoning attack successfully, if intruder itself hack the server .this require modification in existing ARP and do not use cryptography.

**Dynamic detection scheme [14]** that is completely based on the snort tool. Snort is a type of detection System used to detect attack that is performs by intruder. It has an ability to analyse real time packets on a particular logical address. But due to containing false warning it generate virtual reports to administration. Further lots of technique proposed for detecting poisoning at network layer by which most of functioning of firewall are grouped together with routers, by which problems of false warning approximately reduced. Main limitation of using this scheme, unable to differentiate between intruder and real victim. If we focus towards the complexity of such mechanism resulting a setup found with the very high cost at installation. This is a main reason of not capable using such concept.

#### **5** Requirement for an ideal solution:

- Solution should be cost effective.
- It should be effective for preventing the attack.
- It minimizes the network traffic.
- It reduces the network overload.
- Any changes should not occur in existing protocol model.

#### 6 Proposed mechanism:

We proposed a scenario for reducing network overload. This mechanism are backward compatible and less complex because we do not use cryptography. By using the concepts of DHCP (Dynamic host control protocol) try to reduce overload. This scheme use a centralized approach .In our assumption min 3 no. of host that are available in the network that are maintain primary and secondary table that are permanently Store the data until we not deleted. Data is stored in the form of text in secondary table. Once validity of data is complete primary cache is updated according to validation. Our main aim is to reduce the network overload and congestion problem after complete the validation phase if any problem occur to identify the data the send a message to DHCP server, that automatically assign IP address to system. In design of current system we have 3 systems that are connected over LAN. Host will maintain two table primary and secondary table. DHCP server uses only secondary table. Algorithm for detection and prevention of ARP is as follows, that are described as follows:

| Step 1: | If a host want to communicate with other host then broadcast request to other host, with its IP address                                 |
|---------|---|
| Step 2: | Other host receive a request send a reply message. After that source host check its entry in primary cache.                             |
| Step 3: | If entry found in primary cache then update <ip, mac=""> the binding.</ip,>   |
| -       | Else check secondary table.   |
| Step 4: | There are two case arise  |
| -       | Case 1:Entry found in secondary cache   |
|         | Case 2: Entry not found in secondary cache.   |
| Step 5: | Case 1:   |
|         | If the binding is not found in primary cache mean the entry would have expired thus secondary table is checked for the entry. If the    |
|         | binding is found to be same as stored in secondary cache, both local ARP primary cache and secondary table is updated.                  |
| Step 6: | Case 2:   |
|         | The host send request to DHCP server for IP at a time interval to obtain reply of any one, preventing any flooding attack. If the reply |
|         | received from more than one host is the chance that the Reply is sent by a malicious host to poison the ARP cache.                      |
|         | In this case a alarm is generated.  |
| Step 7: | DHCP server send a response.  |
|         | If(response>1)  |
|         | Then  |
|         | Again send unicast packet to all host   |
|         | Else  |
|         | Update the cache.   |
|         | Else if (reply> 1)  |
|         | Generate a alarm nominate as legitimate.  |

Flowchart:

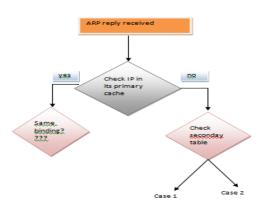


FIGURE 5 check the mapping in primary and secondary table

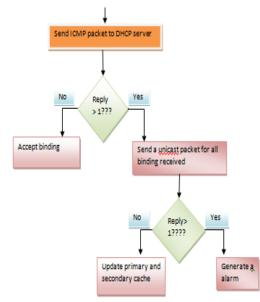


FIGURE 6 find the binding from DHCP server

Case 1: Entry found with same <IP, MAC> association If the binding is not found in primary cache mean the entry would have expired thus secondary table is checked for the entry. If the binding is found to be same as stored in secondary cache, both local ARP primary cache and secondary table is updated.

Case 2: Entry not found in Secondary table

In case the entry is unavailable in Secondary table too, the host sends ARP request packets to DHCP server IPX at a time interval of to obtain reply of any one, preventing any flooding attack [3]. If the reply received from more than one host is the chance that the Reply is sent by a malicious host to poison the ARP cache. If reply is received from more than one host then send ICMP probe packets to each host from whom reply is received. If the reply is received, accept the binding else discard the entry from local cache. In case ARP reply is received from only one host; the binding is accepted and updated in both primary and secondary table. Figure 7 represents the case if entry not found in secondary table.

#### 7 Implementation and result

We have implemented the scheme using three hosts with IP 172.18.5.190, 172.18.5.191 and 172.18.5.192 respectively. The attacker has IP, 172.18.5.190 communicates normally then tries the attack by pretending to be172.18.5.191. The IP and MAC of hosts are shown in Figure 7, 9 which is stored as secondary table holding IP-MAC binding. When the script which is saved with extension ".py" on terminal is run, broadcasts the ARP request. The attacker using packEth generates a reply and send it to host. Then the secondary table is searched for that binding. If found same, the secondary table is further updated with display of message no issue. But in case of mismatch ICMP ping packet is sent to DHCP server. If reply is received from previous packet an alarm is raised and the entry is removed from ARP cache. Here festival tool is used which is used to convert text to speech. For new host whose binding is not found in

Srivastava V, Singh D

secondary cache first broadcasts ARP request defined with count and timeout. If reply is received then the entry is stored in both secondary table stored in form of table.txt and primary cache.

| <u>O</u> pen ▼                            | F |   |
|---|---|---|
| 172.18.5.19<br>172.18.5.19<br>172.18.5.19 | 1 | 98:e7:f4:31:9e:87<br>84:8f:69:d3:52:e8<br>58:fb:84:26:6b:c3 |

FIGURE 7 Secondary table stored

| [3]+ Stopped                 | arping 172.18.5.190                         |
|------------------------------|---|
| root@swets-Inspiron-5420:/hu | one/sweta# ping 172.18.5.190                |
| PING 172.18.5.198 (172.18.5  | (190) 56(84) bytes of data.                 |
|                              | tcmp_seg=1 ttl=04 time=0.427 ms             |
| 64 bytes from 172.18.5.1901  | icmp_seq=2 ttl=04 time=0.452 ms             |
| 64 bytes from 172.18.5.1901  | <pre>tcmp_seq=3 ttl=64 time=0.458 ms</pre>  |
|                              | icnp_seq=4 ttl=64 time=0.465 ms             |
|                              | <pre>lcnp_seq=5 ttl=04 time=0.423 ms</pre>  |
| 64 bytes from 172.18.5.190:  | icmp_seq=0 ttl=04 time=0.379 ms             |
|                              | lcnp_seq=7 ttl+64 time=0.435 ms             |
|                              | <pre>icnp_seq=0 ttl=64 time=0.438 ms</pre>  |
|                              | tcmp_seq=9 ttl=64 tlme=0.437 ms             |
|                              | lcmp_seq=10 ttl=64 tlme=0.432 ms            |
|                              | tcmp_seq=11 ttl=64 ttme=0.403 ms            |
|                              | tcmp_seq=12 ttl=64 ttme=0.429 ms            |
|                              | icmp_seq=13 ttl=64 time=0.456 ms            |
|                              | icnp_seq=14 ttl=64 time=0.468 ms            |
|                              | <pre>tcmp_seq=15 ttl=64 time=0.443 ms</pre> |
|                              | icmp_seq=16 ttl=64 time=0.437 ms            |
|                              | lcmp_seq=17 ttl=64 time=0.448 ms            |
|                              | <pre>lcmp_seq=18 ttl=64 tlme=0.452 ms</pre> |
| 64 bytes from 172.18.5.199:  | tcmp_seq=19 ttl=64 tlme=0.424 ms            |

FIGURE 8 Unicast reply from172.18.5.190

|                        | 2 1 1 1 4  |  |                  |  |  |
|------------------------|--|--|------------------|--|--|
| Contraction of the     |  | 10 000   | -                |  |  |
| -                      |  | and the second s |                  |  |  |
|                        | 100 A  | Stored Lange Land  | recently long    | PR. Selve  |  |
| T to Number of Lt      | Contraction of the local division of the loc | 104.0.7.PU   | 1.00             | the bigging of any build? A goal                           |  |
|                        | der uffette Bings alleren  |  |                  | At Mandard waty includ. A seal                             |  |
| 10 10 40 40 FT 100 11  |  |  | 1.000            | As itseletil april includ: A most                          |  |
| IN LANSING (1          |  | and the later of t |                  | of two and the statements                                  |  |
|                        |  |  |                  |  |  |
| the advancement of     | 1.14.1.10  | Phil Law G. Jack   | -                | AT here must a statute                                     |  |
| In Colombiant In       | calification and   | Inclusion designments  | -                | 42 LTL IX X DR IS at Minh Fight In 19-147                  |  |
| NUMBER OF STREET       | TABLE IN A DESCRIPTION OF  | Contraction of the local division of the   |                  | COURSE OF PROPERTY OF THE PARTY OF THE PARTY OF THE PARTY. |  |
|                        | to dely any factory  | Provident .  |                  | 49-496 See 173.187.1787 Sel3.173.183.1                     |  |
|                        |  |  |                  |  |  |
|                        |  |  |                  |  |  |
| 18.8.962600.74         |  | Prodition1   |                  | 48 and hose \$10,34,3,3641,3423 \$10,26,4.1                |  |
| 10 5.05106000.74       |  | Brought and  |                  | 46 alle hav 252 38.0, 487 (1972) 172 38:0, 5               |  |
| VER. PROBERED DE       |  | 28-20-26-26  |                  | PENNIN - WRITE   |  |
| IL 6.879875809 12      |  |  |                  | PRE REFERENCE + RETENLE                                    |  |
| 12 9.00000000 FF       |  |  |                  | IN RECEIPT # HTTP:///                                      |  |
| 10 COMMON 10           |  | (in.)(h.)(h).(h)   |                  | Ne agrow + attrict)  |  |
| in Spinnesson in       |  | 249.285.281  | 104              | GA NUTIVE A MITALL   |  |
| 10. T. (Baserico), 10  |  | 28.20.25.26  | 748              | 64 METER + METERS 5  |  |
| Designates (10 address | a advantad for 175.3   | COLOR SERVICES   | ALC: UNK         | of and to The Paulak Mullipla (Trans 200)                  |  |
| Paperson 30 webber     |  | CALOR: DOUGH WORK  | NAME OF A DAY OF | er som ber Weinfricht Weinster (Frame 1813)                |  |
|                        | and longing in   |  |                  |  |  |

FIGURE 9 Duplicate IP alert generated by wire shark

|              |              | 9.8.9           | 0 4              | 1.4.4                 |                   | 9 0 0 E                          |
|--------------|--------------|-----------------|------------------|-----------------------|-------------------|----------------------------------|
| Filter       |              |                 | •                | Expression. Clear     | Apply Save        |                                  |
| Fram 14: 42  | bytes on war | e (336 bits), 4 |                  | d (336 bits) on inte  | 10.               | _                                |
| Ethernet II, | Src: 98:e7:1 | 4:31:9e:87 (96: | e7:14:31:9e:87), | , Dst: TendaTec_5d:fi | 8:40 (c8:3a:35:5d | l:f8:40)<br>4:26:66:c3 (frame 13 |

FIGURE 10 Expert info in Wire shark by DHCP server

After checking the expert info by wire shark send different type of packet like TCP,ICMP,ARP packet and check it is prevented from poisoning or not.

|  | user@UPLC:~  |                 |
|--|--|-----------------|
| File Edit View Search Term   | inal. Help   |                 |
| root@UPLC[user]#sudo wire<br>Gtk-Message: GtkDialog ma<br>root@UPLC[user]#sudo scap<br>INFO: Can't import python<br>INFO: Can't import PyX. W                    | pped without a transient parent. This i<br>shark<br>pped without a transient parent. This i                    | s discouraged.  |
| WARNING: No route found fo<br>Welcome to Scapy (2.2.0)<br>>>> pkt=sr(IP(dst="172.18<br>Begin emission:   | or IPv6 destination :: (no default rout<br>.5.191")/ICMP()/"hello")<br>dress to reach destination not found. U | e?)             |
| <pre>^C<br/>Received 13 packets, got (<br/>&gt;&gt;&gt; pkt</pre>  | 0 answers, remaining 1 packets   |                 |
| ( <results: ic<="" tcp:0="" td="" udp:0=""><td>MP:0 Other:0&gt;, <unanswered: tcp:0="" td="" udp:0<=""><td>ICMP:1 Other:0&gt;</td></unanswered:></td></results:> | MP:0 Other:0>, <unanswered: tcp:0="" td="" udp:0<=""><td>ICMP:1 Other:0&gt;</td></unanswered:>                 | ICMP:1 Other:0> |
| >>> pkt.show()<br>Traceback (most recent ca<br>File " <console>", line :<br/>AttributeError: 'tuple' of<br/>&gt;&gt;&gt; []</console>                            |  |                 |

FIGURE 11 Send ICMP packet



|        |      |     |     |      |     |      |             |      |       |     |      |     |     |     |       |      |          | Bitsi on interface 6<br>Breadcast (FF: FF: FF: FF: FF: FF: |
|--------|------|-----|-----|------|-----|------|-------------|------|-------|-----|------|-----|-----|-----|-------|------|----------|--|
| · INCH | inie | 1.9 | rat | ***  | ŧν  | 11.0 | 2.00        | 4.   | 640   | 1 1 |      | 18. | 5.1 | -   | 117   | 2.28 | .5.1991. | 0411 172.18.5.191 1172.18.5.191                            |
| e zene | ine  | 5.6 | 693 | ral  | 140 | 694  | <b>9</b> 4) | Prat | ipc.e | £   |      |     |     |     |       |      |          |  |
|        |      |     |     |      |     |      |             |      |       |     |      |     |     |     |       |      |          |  |
|        |      |     |     |      |     |      |             |      |       |     |      |     |     |     |       |      |          |  |
| -      |      | 1   | 12  | 11   | 6   | 12   | ÷.          | -    | 10    |     |      | -   | -   | -   | -     | -    |          |  |
| 0000   |      |     |     |      |     |      |             |      |       |     |      |     |     |     |       |      |          | 19.18.19.19.19.10.1  |
| 0010   | - 22 | -53 |     | - 11 |     | - 22 |             | -22  | - 11  | 22  | - 22 | 25  | 22  | -22 | - 55  | 14   |          | Pristan and  |
|        |      |     |     |      |     |      |             |      |       |     |      |     |     |     | . * 7 | **   |          | - ;  |
| 66.54  |      |     |     | 1010 | -   | - 14 |             | 60   | 0.0   |     | -    | 69  |     |     |       |      |          |  |
| -      |      |     |     |      |     |      |             |      |       |     |      |     |     |     |       |      |          |  |

FIGURE 12 Packet analysed by wire shark according to server response

In above scenario we observer that when we send ICMP (Internet Control Message protocol) just type a text hello. After sending the message analyse by wire shark, obtain only one reply from host there is no duplicate entry is found. It insures that packet are free from poisoning attack. Similarly send TCP packet for checking ARP poisoning is detected or not. In following figure send TCP (transmission Control Protocol) and observe response.

|   | user@UPLC:~                                   |   | - "    | *  |
|---|---|---|--------|----|
| File Edit View Search Termin  | al Help                                       |   |        |    |
| p=sr(IP(dst="172.18.5.  | .91")/TCP(dport=23"))                         |   |        |    |
| SyntaxError: EOL while scan   | ning string literal                           |   |        |    |
| [13]+ Stopped   | sudo scapy                                    |   |        |    |
| root@UPLC[user]#sudo scapy<br>INFO: Can't import python y<br>INFO: Can't import PyX. Wo<br>WARNING: Failed to execute<br>WARNING: No route found fo<br>Welcome to Scapy (2.2.0) | 't be able to use pso<br>tcpdump. Check it is | dump() or pdfdump().<br>installed and in the PA | ТН     |    |
| >>> pkt= sr(IP(dst="192.16  | 8.10.3")/TCP(dport=23)                        | )   |        |    |
| Begin emission:<br>.Finished to send 1 packet:<br>^C  | ÷.  |   |        |    |
| Received 10 packets, got 0<br>>>> pkt   | answers, remaining l                          | packets   |        |    |
| (< <mark>Results</mark> : TCP:0 UDP:0 ICM<br>)  | 0:0 Other:0>, < <mark>Unanswe</mark>          | red: TCP:1 UDP:0 ICMP:0                         | Other: | 0> |
| >>> pkt.show()  |   |   |        |    |
| Traceback (most recent cal<br>File " <console>", line 1</console>   |   |   |        |    |
| AttributeError: 'tuple' obj   |   | 'show'  |        |    |



#### Tarne 4: AB Dytes on alre (MBD Dit), AB Dytes captored (MBD bits) on interface B Dermail 13, Sec. 90.47.74.51.0e.87.0b.87.74.31.0e.87; Dut. Broadcast (Tf.TF.TF.TF.TF.TF. Carried Dermains Dermains & Sec. 177.38.2000, 2001, 200

# FIGURE14 Analyse response by wire shark according to response of DHCP server

| user@UPLC: ~   | -       |          | *  |
|--|---------|----------|----|
| File Edit View Search Terminal Help  |         |          |    |
| [INFO: Can't import python gnuplot wrapper . Won't be able to plot.<br>INFO: Can't import pytk won't be able to use pseudomp() or pdfdump()<br>WARNING: Failed to execute topdump. Check it is installed and in t<br>warned to the second of the second second second second second second<br>whitement to Scapp (2,2.0) for JPG destination :: (no default route<br>whitement to Scapp (2,2.0) estimation :: (no default route<br>estimates and pdf estimates and second second second second second<br>estimates and second second second second second second second second<br>estimates and second second second second second second second second second<br>estimates and second second second second second second second second<br>second second second second second second second second second second<br>second second second second second second second second second second second<br>second second second second second second second second second second<br>second second second second second second second second second second<br>second second second second second second second second second second<br>second second second second second second second second second second<br>second second second second second second second second second second<br>second second second second second second second second second second second<br>second second | he PATH | :d3:5    | 2: |
| Sent 1 packets.<br>>>> a.summary()<br>>> fauther factors (all last):<br>Protock (mosters, line 1, in -modules<br>Attribute(ror: NonoType: object has no attribute 'summary'<br>Attribute(ror: NonoType: object has no attribute 'summary', hodter"<br>=>> a=sendp(fither(dat="B4:Bf:60:d3:52:eB7)/ADP(op="is-at",hodter"<br>=>> berge=Ber3/f4:31:Ber37.d8:d5:d5:27.l8.5.1]   |         | : 63 : 5 | 2: |
| Sent 1 packets.<br>>>> a<br>>>> a.sumary()<br>Traceback (most recent call last):<br>File *uconsle**, line 1, in ∢module><br>AttributeError: 'NoneType' object has no attribute 'summary'<br>>>>  | ,       |          |    |

FIGURE 15 code send to server DHCP server

| user@UPLC: -   |      |      | *  |
|--|------|------|----|
| File Edit View Search Terminal Help  |      |      |    |
| <pre>rootqUPLC[user]#sudo scapy NNF0: Can't import python gnuplot wrapper . Won't be able to plot. NNF0: Can't import python gnuplot wrapper . Won't be able to plot. NNF0: Can't import python gnuplot wrapper . Won't be able to plot. NNF0: Can't import python gnuplot wrapper . Won't be able to plot. NNF0: Can't import python gnuplot wrapper . Won't be able to plot. NNF0: Can't import python gnuplot wrapper . Won't be able to plot. NNF0: Can't import python gnuplot wrapper . Won't be able to plot. NNF0: Can't import python gnuplot wrapper . Won't be able to plot. NNF0: Can't import python gnuplot wrapper . Won't be able to plot. NNF0: Can't import python gnuplot gnuplot import python has NNF0: Can't import python gnuplot g</pre> | .191 |      |    |
| <pre>srploop(Ether(dst="84:8f:69:d3:52:e8",hwsrc="98:e7";r4:11:9:87")<br/>/&gt;&gt;&gt; srploop(Ether(dst="84:8f:69:d3:52:e8",hwsrc="98:e7";r4:11:9:87<br/>fail 1: Ether / ARP who has 172.18.5.191 says 172.18.5.190<br/>fail 1: Ether / ARP who has 172.18.5.191 says 172.18.5.190<br/>fail 1: Ether / ARP who has 172.18.5.191 says 172.18.5.190<br/>fail 1: Ether / ARP who has 172.18.5.191 says 172.18.5.190<br/>fail 1: Ether / ARP who has 172.18.5.191 says 172.18.5.190<br/>send<br/>Sent 4 packets, received 0 packets. 0.0% hits.<br/>(4esults: TCP:0 UDP:0 ICMP:0 Other:0&gt;, <packetlist: icmp:0<="" pre="" tcp:0="" udp:0=""></packetlist:></pre>  | 18.5 | .191 | -, |

FIGURE16 Receive response about packet

TABLE 1 Comparative analysis of previous and proposed approach

#### 8 Performance evolution

Let assume there are N no. of node present in network. And a unique  $\langle IP, MAC \rangle$  is assign for each ARP packet. Host verify all entry with respect to long term cache (Secondary table) just for checking match status. Complexity will be O (log n) for such type of step. Send the request to DHCP server for finding actual pair. There are one more possibility arises if in worst case. If entry not found then broadcast its request and obtain reply. Complexity will be 1 for such type of step. That is O(1). If we are going on worst case complexity then it will be O (logn). On the basis of proposed approach a comparative analysis is performed with previous technique.

| Previous mechanism<br>Author                                 | Mechanism for<br>validation of ARP Reply | Centralized Scheme | Flooding attack<br>possibility | IP Exhaustion Problem |
|--|--|--------------------|--------------------------------|-----------------------|
| G. Jinhua and X.<br>Kejian [15]                              | Probing<br>mechanism by<br>Central serve | Yes                | Yes                            | Yes                   |
| N. Tripathi and B. M.<br>Mehtre [1]                          | 2 algorithm<br>used using<br>ICMP packet | No                 | Yes                            | No                    |
| P. Pandey [4]  | 2 ICMP probe<br>packets                  | No                 | Yes                            | Yes                   |
| P. Arote [8]   | Central server validation                | Yes                | No                             | Yes                   |
| Vidya Srivastava and<br>Dayashankar Singh<br>(Proposed Work) | DHCP server                              | Yes                | No                             | No                    |

#### 9 Conclusion

Mechanism that are proposed in dissertation are attempting to detect and prevent ARP poisoning. Attacker can send fake binding that can be deal with other type of attack such that man-in-the middle attack, Denial of services attack. This mechanism provides a solution for detection and prevention of ARP poisoning. Secondary table that is long term storage of data use to validate the entry of data, and by using DHCP server for a new binding checking binding is valid or no. The mechanism can lead to asynchronous behaviour, without consisting any periodic monitoring.

Before proposing a mechanism a criteria that should be necessary for requirement of an ideal solution is always kept in mind, whatever any mechanism proposed but it no change the existing model, and reduced network traffic. ARP resides at data link layer. Attacks are possible over local area network. We present a small scenario where

Can't demonstrate DHCP server. We assume host as a server. For the full completion of scenario need a large host. Some modification are made at few sites and demonstrate DHCP server, work will expanded in future.

Main aim of using DHCP server there is find an intruder because server provide a valid authentication for any other

#### References

- [1] Plummer D 1982 An Ethernet address resolution protoco RFC 826
- [2] Kumar S, Tapaswi S A Centralize Detection and Prevention Technique against ARP Poisoning 259–64
- [3] Tripathi N, Mehtre B M 2014 Analysis of various ARP poisoning mitigation techniques: A comparison International Conference on

host. That also reduce the network traffic and overhead.

In future main aim is expanding By taking all the scope of network and all the scenario that are existing in local area network with all possibilities to pilfering.

#### **10 Acknowledgements**

I take the opportunity to express my heartfelt adulation and gratitude to my supervisor Mr. Dayashankar Singh (Assistant Professor, Department of Computer Science and Engineering, Madan Mohan Malaviya University of Technology, Gorakhpur) for his unrevised guidance, constructive suggestions, thought providing discussions and unabashed inspiration in the nurturing work. It has been benediction for me to spend many opportune moments under the guidance of perfectionist at the acme of profession. He was always there to listen and give advice. He showed me the different ways to approach a research problem and a need to be persistent to accomplish any goal. He taught me how to write academic paper, had confidence in me whenever I doubted myself, and brought out new ideas in me. The present work is testimony to his activity, inspiration and ardent personal interest taken by him during his work in its present form.

Control, Instrumentation, Communication and Computational Technologies (ICCICCT), Kanyakumari 125-32

- [4] Nam S Y, Kim D, Kim J 2010 Enhanced ARP: Preventing ARP Poisoning-Based Man-in-the-Middle Attacks 14(2) 187–9
- [5] Bruschi D, Ornaghi A, Rosti E 2003 S-ARP: a secure address

resolution protocol in Proceedings of 19th Annual Computer Security Applications Conference, IEEE 66-74

- [6] Pandey P 2013 Prevention of ARP spoofing: A probe packet based technique 3rd IEEE International Advance Computing Conference (IACC), Ghaziabad 147-53
- [7] Lootah W, Enck W, McDaniel P 2007 Tarp: Ticket-based address resolution protocol *Elsevier* 51(15) 4322–37
- [8] Salim H, Li Z, Tu H, Guo Z 2012 Preventing ARP Spoofing Attacks through Gratuitous Decision Packet 295–300
- [9] Arote P, Arya K V 2015 Detection and Prevention against ARP Poisoning Attack Using Modified ICMP and Voting International Conference on Computational Intelligence and Networks, Bhubaneshwar 136-14
- [10] Jinhua G, Kejian X 2013 ARP spoofing detection algorithm using ICMP protocol Int. Conf. Comput. Commun. Informatics, ICCCI 0–5

- [11] Tripathi N, Mehtre B M 2013 An ICMP based secondary cache approach for the detection and prevention of ARP poisoning IEEE International Conference on Computational Intelligence and Computing Research, Enathi 1-6
- [12] Puangpronpitag S, Masusai N 2009 An Efficient and Feasible Solution to ARP Spoof Problem 6th International Conference on Electrical Engineering/Electronics, Computer, Telecommunications and Information Technology, ECTICON2009 ISBN: 978-1-4244-3387
- [13] Gouda M, Huang C T 2003 A secure address resolution protocol The International Journal of Computer and Telecommunications Networking, Elsevier North-Holland, Inc. New York, NY, USA 41(1) 57-71
- [14] Hou X, Jiang Z, Tian X 2010 The detection and prevention for ARP Spoofing based on Snort In Proceedings of Computer Application and System Modeling, IEEE Int. Conf. V5-137-V5-139

#### AUTHORS

#### Vidya Srivastava

Current position, grades: graduate student. University studies: Madan .Mohan Malviya University of Technology Gorakhpur Scientific interests: Computer Network, Operating System

### Dayashankar Singh

Current position, grades: Assistant professor department of computer science and engineering Universisty studies: Punjab University Chandigarh, India Scientific interests: Computer Network, Information Security, Database management system